
West Wimmera Shire Council – at a glance

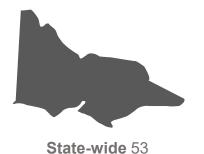


Overall council performance

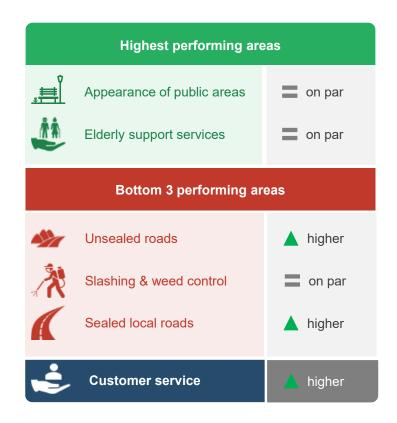
Results shown are index scores out of 100.







Council performance compared to group average



Summary of West Wimmera Shire Council performance



Services		West Wimmera 2025	West Wimmera 2024	Small Rural 2025	State-wide 2025	Highest score	Lowest score
C X	Overall performance	60	59	54	53	65+ years	50-64 years
S	Value for money	55	56	47	47	65+ years	35-49 years
+	Overall council direction	49	49	46	46	65+ years	35-49 years
÷	Customer service	72	73	65	66	65+ years, Men	35-49 years
<u>.</u>	Appearance of public areas	70	76	70	68	65+ years	50-64 years
<u> </u>	Elderly support services	68	73	66	63	65+ years	50-64 years
	Enforcement of local laws	64	64	58	59	18-34 years	50-64 years, Women
	Waste management	64	68	66	65	Men	35-49 years, Women
***	Family support services	62	68	61	62	65+ years	35-49 years
fri.	Local streets & footpaths	62	62	53	52	65+ years	50-64 years, 18-34 years

Summary of West Wimmera Shire Council performance



Services		West Wimmera 2025	West Wimmera 2024	Small Rural 2025	State-wide 2025	Highest score	Lowest score
	Informing the community	59	61	57	56	65+ years, Men	50-64 years
*6	Community decisions	56	59	50	49	Men	35-49 years
	Consultation & engagement	56	56	51	50	Men	35-49 years
<u>.</u>	Lobbying	55	55	51	49	65+ years	35-49 years
A	Sealed local roads	52	51	44	45	Men, 65+ years	50-64 years
***	Slashing & weed control	50	49	49	47	Men	Women
	Unsealed roads	46	43	40	38	Men, 50-64 years	18-34 years